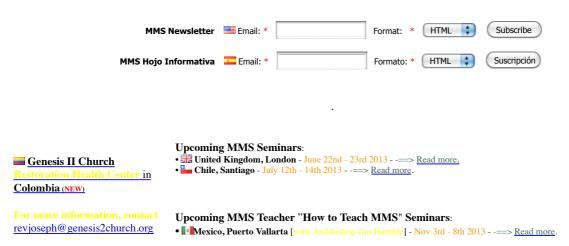


Archbishop Jim Humble

MMS MMS1 MMS2 CDS



Select Language

Powered by Google Translate

Welcome

- Go to frontpage
- Go to forum
- My books
- Ir al foro

My latest book on MMS



I get a lot of questions about MMS1 and MMS2 that are all explained in my book. Get it here.

Get Partial Ebook for FREE Download Full Ebook Order Hard Copy Order for Kindle

Full ebook download for only \$17.98


MMS Newsletter

- Read latest
- Go to archive

Help Andreas Kalcker

- Read more
- Sign petition

Reduce Radiation to Zero



Zero Fusion and Atomic Alchemy - Read more.

How to easily reduce radiation to zero and make gold in the process.

This technology could **clean up the worlds atomic waste sites** if given the chance. Read more.

Download ebook for \$99

Zero Fusion Videos

- Watch
- Watch All videos
- Download all videos

Donate with Bitcoin

btc.to/86p

MMS Educational Store

- EN: MMS Books
- EN: Audiobooks
- EN: Educational DVD
- ES: MMS Libros
- ES: Educación DVD
- ES: Protocolos DVD
- IT: Educazione DVD

MMS Suppliers

- Approved Suppliers
- All Suppliers

Search...

MMS Testimonials

• Read MMS testimonials

- Write new testimonial
- MMS Video testimonials

MMS Support Forum

- Recent posts
- Create an account
- Go to forum

Trademark policy

• Otherwise noted



3 CANCER STAGE 1-3

The Cancer Protocol is called Protocol 2000, (MMS1 & MMS2).

PROTOCOL 2000 is for cancer and other life threatening diseases. It basically is taking as many drops of activated MMS each hour as a person can take without becoming any sicker, or feeling worse, or developing diarrhea. It must be done for 10 hours a day, for 3 weeks or until well. It is best to start off with only one drop an hour and quickly build up to as many drops as you can take, again let me say without without feeling worse. Remember all drops must be activated as given below. Please take this to heart, do not make yourself sicker than you already are. Take as many drops as you can, but easy dose it. Making yourself sicker uses up energy and makes the recovery go slower.

The way you accomplish activation can be done in 4 different ways, any one of these methods of activation is acceptable: First, add your number of MMS drops to a clean dry glass, then activate as follows:

(1) (preferred method) add 1 drop of 50% citric acid for each drop of MMS that is in your glass, swirl or shake to mix, wait 20 seconds, add 1/2 to 1 glass of water or juice and drink.

(2) add 5 drops of 10% citric acid for each drop of MMS in the glass, and then shake or swirl to mix, wait 3 minutes, add 1/2 to 1 glass of water or juice and then drink.

(3) add 5 drops of vinegar for each drop of MMS in the glass, shake or swirl to mix, wait 3 minutes, add 1/2 to 1 glass of water or juice and then drink.

(4) add 5 drops of full strength lemon juice for each drop of MMS in the glass, shake or swirl to mix, add 1/2 to 1 glass of water or juice and then drink.

Do not use orange juice. Do not use juices with added vitamin C or ascorbic acid added. Do not use concentrated juices that must have water added to them. Do not use nectars, that is juices made from grinding the pulp of fruits. Fresh juices are best.

But if you don't want to make up a single dose each hour, you can make 10 doses in the morning, and keep the solution in a closed container all day. Just follow the above instructions multiplying all the figures by 10 and then put that liquid in a closed container. Take 1/10th of it each hour. Don't worry the MMS will last hours longer than is needed so long as you keep the lid on tight.

Now, these are the important instructions you must be sure to follow: You must not make yourself sicker than you already are: Do not cause yourself a lot of nausea, or pain, or diarrhea. When you notice any of these symptoms coming on take less MMS. Try not to stop taking MMS, just take less. Go from 2 drops an hour of activated MMS to one drop an hour. Or if you are already take only one drop an hour, then take 1/2 drop and hour, or even 1/4 drop an hour. Do not cause yourself diarrhea if you can avoid it by taking less MMS. Pain, diarrhea, nausea and other discomforts cause loss of energy, which in turn causes slower healing and slower recovery. On the other hand try to increase the amount of drops you are taking until you are taking as many drops an hour as you can without feeling worse, but do not go over 12 drops an hour

After 3 days you must add MMS2. The way you take MMS 2 is to take 1 capsule every other hour, or to say it different, take 1 capsule every 2 hours. HOWEVER, start with 1/4 capsule for the first day and go to 1/2 capsule for the second day, and then 1 full capsule thereafter. So you will be taking 5 capsules each day. The first day open the capsule and pour out 3/4 of the capsule each time and then the next day pour out only 1/2 of the capsule.

This protocol is for all kinds of cancer and life threatening diseases no matter what kind and including Alzheimer.

MMS2 is calcium hypochlorite in powder form in size zero gel capsules. buy from a swimming pool store. Do not use sodium hypochlorite. Calcium hypochlorite turns into hypochlorous acid when dissolved in water. contrary to belief there is no available chlorine from this chemical regardless of what is said on the label. Use 65% powder. fill the capsules but do not pack it in. Calcium hypochlorite becomes hypochlorous acid which is used by the body to kill microorganisms. follow instructions.

See also the method for dealing with Threatening Diseases [Here] CONTACT INFO: Before writing to the MMS Institute about specific disease questions you should visit the knowledge base and click on various diseases that may be of interest.

-IMPORTANT INFORMATIONAL LINKS-

MMS Seminars: genesis2church.org/mms-training-seminars.html

Take our seminar to become a Doctor of MMS and Reverend of Genesis II Church.

MMS Home Training DVD: genesis2church.org/mms-home-training-dvd.html

Pass our Home Training DVD exam and become an MMS Health Minister.

Genesis II Church of Health & Healing: genesis2church.org

Support the cause as a member of the non-religious church serving (healing) mankind.

MMS Newsletter & Newsletters archive: mmsnews.org (signup here)

The Newsletter will contain the latest news on everything MMS (MMS1, MMS2 and CDS), protocols, the latest Genesis II Church happenings and of course the latest adventures and ideas of Archbishop Jim Humble, his team, co-workers and dedicated supporters all over the world.

Support forum: g2cforum.org

Ask your questions and participate in discussions about MMS, CDS, protocols, the church, and much more.

-END OF IMPORTANT INFORMATIONAL LINKS-

• Educational MMS Shop • Educativo MMS Tienda

What is MMS?


- Basic Science of MMS
- MMS Wiki
- Helpful links


MMS Protocols

- <u>0 READ THIS FIRST</u>
- Protocol 1000 & 2000
- Protocol 1000+
- Protocol 3000
- Protocol 4000
- Protocol 101
- 1 Burn Victims
- 2 Cancer Tests
- 3 Cancer Stage 1-3
- 4 Use For All Cancers
- 5 Children & Babies
- 6 Clara's 6 & 6
- 7 Enema Methods
- 8 Flu Swine
- 9 Flu All Types
- 10 Fungus Control
- 11 HIV & AIDS
- 12 Intravenous
- 13 Life Threatening
- 14 Maintenance
- 15 Malaria
- 16 Mouth, Gum, Teeth
- 17 Nose, Sinus, Bronchical
- 18 Skin Care
- 19 Taste Management
- 20 Tub Baths
- For a list of more diseases go to Genesis2Church.org



Secrets of Enlightenment





There are a number of new concepts (secrets) in this book that you will not find in any other book on earth. If that is not so then I will happily refund your money.

They say the simpler a concept is, the longer that it takes to develop. Well, that is true about this book.

<u>Download ebook for \$16.95</u> or <u>Order Hard copy for \$19.95</u>.

<u>Master Mineral Solution</u> | <u>MMS News</u> | <u>MMS & CDS Suppliers</u>

Except where otherwise <u>noted</u>, content on this site is licensed under a Creative Commons Attribution-NonCommercial-NoDerivs 3.0 Unported License