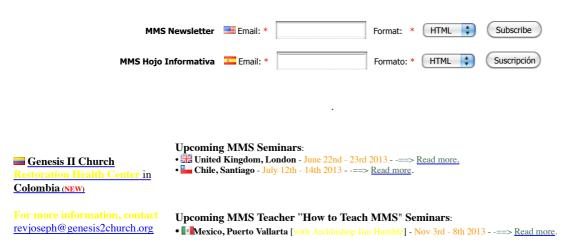


Archbishop Jim Humble

MMS MMS1 MMS2 CDS



Select Language

Powered by Google Translate

Welcome

- Go to frontpage
- Go to forum
- My books
- Ir al foro

My latest book on MMS



I get a lot of questions about MMS1 and MMS2 that are all explained in my book. Get it here.

Get Partial Ebook for FREE Download Full Ebook Order Hard Copy Order for Kindle

Full ebook download for only \$17.98


MMS Newsletter

- Read latest
- Go to archive

Help Andreas Kalcker

- Read more
- Sign petition

Reduce Radiation to Zero



Zero Fusion and Atomic Alchemy - Read more.

How to easily reduce radiation to zero and make gold in the process.

This technology could **clean up the worlds atomic waste sites** if given the chance. Read more.

Download ebook for \$99

Zero Fusion Videos

- Watch
- Watch All videos
- Download all videos

Donate with Bitcoin

btc.to/86p

MMS Educational Store

- EN: MMS Books
- EN: Audiobooks
- EN: Educational DVD
- ES: MMS Libros
- ES: Educación DVD
- ES: Protocolos DVD
- IT: Educazione DVD

MMS Suppliers

- Approved Suppliers
- All Suppliers

Search...

MMS Testimonials

• Read MMS testimonials

- Write new testimonial
- MMS Video testimonials

MMS Support Forum

- Recent posts
- Create an account
- Go to forum

Trademark policy

• Otherwise noted



2 CANCER TESTS

Telling if MMS will help cancer - and MMS cancer methods

Here is something your doctor will probably never tell you. There has been a medical test for cancer that is 99% effective for more than 25 years. It is more effective, less dangerous, and cheaper than all other medical cancer tests. It's called the AMAS cancer test.

You don't have to go to a doctor; the test is available on the Internet. The cost is \$165. The kit is free, you take a smear of your own blood, send it in and pay when the results are ready. The test is for specific cancer antibodies that will be present. Go to <u>oncolabinc.com</u>. I have no financial interest what so ever. Take responsibility for yourself. You will probably have to have your doctor request this test.

You can also get an idea about whether MMS will handle a cancer problem by evaluating the level of nausea you experience. You would start out at say one MMS drop or even 1/2 drop and observe that it does not make you nauseous. Then you begin to increase the drops twice a day once in the morning and once in the evening. That is if 1/2 drop doesn't make you nauseous in the morning, then in the evening or late afternoon try one full drop. Then the next morning take two drops and in the evening 3 drops.

Sooner or later the number of drops is going to make you nauseous. You then take a drop or two less the next dose for a time or two and continue to increase the drops. You are always looking for the nauseous point, taking less for a time or two and attempting to take more.

You will be able to know if it is going to help you if you can continue to pass the nausea point and increase the drops. What is happening is that when nausea hits, some of the cancer has been destroyed and it is now a poison that the body can clear out. Being able to clear out this poison is a part of it. The body can clear this poison out but it might generate some nausea in the process, or diarrhea or even vomiting. That's not had.

The idea is that as the cancer is destroyed the body must clean out the poisons. As the cancer is destroyed the body can tolerate more and more drops. That's the indicator - is the body gradually being able to tolerate more and more drops? If you find that you can gradually increase the drops without getting nauseous it's an indicator that the body is doing it's job.

In the case of cancer, you have to work at it. You start out slowly but increase quickly. At first you might just take the drops twice a day, but as you find you can do it twice a day without nausea, then increase to three times a day, and then four, and even as much as five times a day. Use Apples to overcome nausea. Use grated apples. Get a stainless steel grater. Don't buy the cheap tin grater. The grated metal cuts up the cells of the apple best. If a certain number of drops of MMS is making you nauseous, try at least two apples grated right after you take the MMS or just before you start getting nauseous. Always try the apples first, even two extra apples (4 altogether), but if you are still too sick, take as much as two teaspoons of baking soda in water.

What would indicate that you are not getting well is if the body got nauseous every time you take a dose no matter what amount of dose it is, and the body never seems to be able to increase the doses without nausea. But work at it. You can make it work. If you can take say two drops at a time without nausea and you get nausea when you go to three drops, you may have to tolerate the nausea for a short time, but if the nausea always occurs when you take three drops, it shows that you are not gaining on the cancer.

That can happen if the cancer is growing faster than the MMS is killing it. There is, however, always hope. One way would be instead of increasing the number of drops, increase the number of times that you take drops during the day. Read below. There are other actions that can help. In any case, never stop taking the MMS.

So if there is an indication that one is not improving, then I suggest the following direction. Purchase some Indian Herb from Kathleen in Texas. It costs \$60 a vial and that is plenty. Phone 806 647-1741 She has a thousand letters from people who have been helped. She and her father have been selling the Indian herb for over 60 years. When you get this herb use it with the MMS to get the best results. It comes with instructions.

The AMAS cancer test listed above gives people a fantastic advantage. One can do a test, use the MMS for several weeks or a month and then do a second test to see how much improvement has taken place or to see if any improvement has happened at all.

When drops of MMS are mentioned one should add 5 times that many drops of unfiltered vinegar, or lemon, or lime, or citric acid solution, wait three minutes and then add 1/3 to 2/3 glass of water or juice and drink. Never use MMS without the addition of vinegar, lemon, lime, or citric acid. Use only apple, grape, or pineapple juice without added vitamin C or ascorbic acid or see the TASTE-OVERCOMING on the list

of protocols.

Disclaimer

This page provides information about MMS (Master Mineral Solution) which is a well known mineral-salt in solution. The information is not a substitute for licensed professionals who can diagnose, treat, and give medical advice. This page informs people about an option that non-professional people sometimes use as experimental researchers. These MMS web sites describe one well-known salt in solution for limited internal and external use. The wide use of chlorine dioxide and its descriptions do not and can not represent the practice of medicine. These MMS pages assume no responsibility for how people use or understand these descriptive materials. No products are sold or shipped from this web site. No money is collected or billed.

-IMPORTANT INFORMATIONAL LINKS-

MMS Seminars: genesis2church.org/mms-training-seminars.html

Take our seminar to become a Doctor of MMS and Reverend of Genesis II Church.

MMS Home Training DVD: genesis2church.org/mms-home-training-dvd.html

Pass our Home Training DVD exam and become an MMS Health Minister.

Genesis II Church of Health & Healing: genesis2church.org

Support the cause as a member of the non-religious church serving (healing) mankind.

MMS Newsletter & Newsletters archive: mmsnews.org (signup here)

The Newsletter will contain the latest news on everything MMS (MMS1, MMS2 and CDS), protocols, the latest Genesis II Church happenings and of course the latest adventures and ideas of Archbishop Jim Humble, his team, co-workers and dedicated supporters all over the world.

Support forum: g2cforum.org

Ask your questions and participate in discussions about MMS, CDS, protocols, the church, and much more.

-END OF IMPORTANT INFORMATIONAL LINKS-

• Educational MMS Shop • Educativo MMS Tienda

What is MMS?

- Basic Science of MMS
- MMS Wiki
- Helpful links

MMS Protocols


- <u>0 READ THIS FIRST</u>
- Protocol 1000 & 2000
- Protocol 1000+
- Protocol 3000
- Protocol 4000
- Protocol 101
- 1 Burn Victims2 Cancer Tests
- 3 Cancer Stage 1-3
- 4 Use For All Cancers
- 5 Children & Babies
- 6 Clara's 6 & 6
- 7 Enema Methods
- 8 Flu Swine
- 9 Flu All Types
- 10 Fungus Control
- <u>11 HIV & AIDS</u>
- 12 Intravenous
- 13 Life Threatening
- 14 Maintenance
- 15 Malaria
- 16 Mouth, Gum, Teeth
- 17 Nose, Sinus, Bronchical
- 18 Skin Care
- 19 Taste Management
- 20 Tub Baths

•

• For a list of more diseases go to Genesis2Church.org



Secrets of Enlightenment



Secrets of Enlightenment - Read more.

There are a number of new concepts (secrets) in this book that you will not find in any other book on earth. If that is not so then I will happily refund your money.

They say the simpler a concept is, the longer that it takes to develop. Well, that is true about this book.

<u>Download ebook for \$16.95</u> or <u>Order Hard copy for \$19.95</u>.

Master Mineral Solution | MMS News | MMS & CDS Suppliers

Except where otherwise <u>noted</u>, content on this site is licensed under a <u>Creative Commons Attribution-NonCommercial-NoDerivs 3.0 Unported License</u>